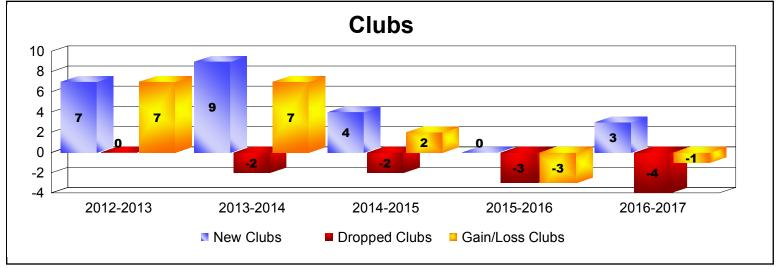
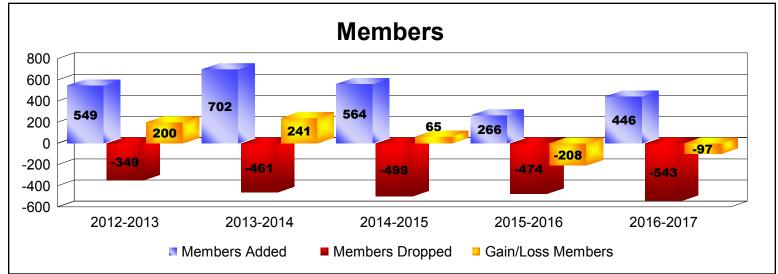
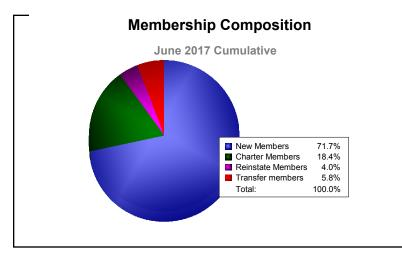
District 2 S4

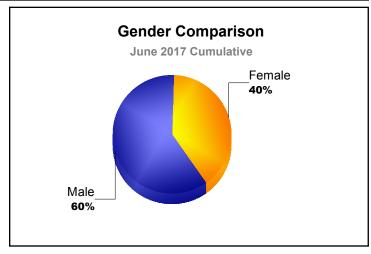
As of June 2017 Cumulative

Year	New Clubs	Dropped Clubs	Gain/ Loss Clubs	New Members	Charter Members	Reinstate Members	Transfer Members	Total Member Added	Total Members Dropped	Gain/ Loss Members
2012-2013	7	0	7	268	260	13	8	549	-349	200
2013-2014	9	-2	7	301	368	8	25	702	-461	241
2014-2015	4	-2	2	389	147	6	22	564	-499	65
2015-2016	0	-3	-3	237	5	7	17	266	-474	-208
2016-2017	3	-4	-1	320	82	18	26	446	-543	-97
Average	5	-2	2	303	172	10	20	505	-465	40









MBR0065 Page 1 of 1 7/21/2017 12:48:05PM